

ALCHEMY SMART ALPHA 250

Strategy Endeavouring to Deliver Consistent Alpha

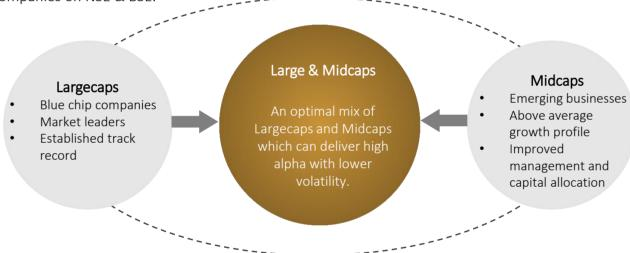
June 2025



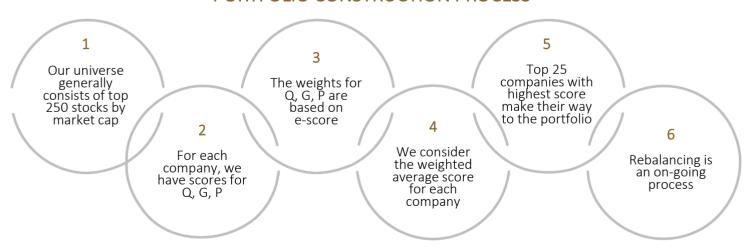
Alchemy Smart Alpha 250 is one of the Portfolio Management Services products managed by M/s Alchemy Capital Management Pvt Ltd, a SEBI registered Portfolio Manager.

WHY INVEST IN LARGE & MIDCAPS?

- Largecaps help reduce the impact on the portfolio during volatility, while Midcaps offer superior growth potential.
- Largecap and Midcap universe accounts for 80%** of the total market capitalisation of all listed companies on NSE & BSE.



PORTFOLIO CONSTRUCTION PROCESS





eQGP – OUR UNIQUE FRAMEWORK

ENVIRONMENT METER





eQGP - Environment

The philosophy of the product is to get aggressive in a risk-on environment and defensive in a risk-off environment. Our rating band on the environment is based of multiple factors. Few of them are:

- Liquidity conditions in the market
- Interest rate conditions in the market
- Improving or deteriorating macro growth
- Improving or deteriorating macro balance sheet
- Price action parameters in multiple sections of the market
- Trends in corporate profits
- Currency situation
- Policy level support



eQGP - Growth

All good things in the company need to culminate into business growth. Our growth rating band is based of multiple factors. Few of them are:

- Profit growth absolute and relative
- Operating efficiency absolute and relative
- Business growth
- Market share gains
- Consistency of growth



eQGP - Quality

The quality of a business comes from multiple attributes. The higher the number of these attributes in favour, the higher the quality. Our quality rating band is based of multiple factors. Few of them are :

- Capital efficiency absolute & relative
- Leverage ratios absolute & relative
- EVA generation track record
- OCF generation track record
- Consistency in profit generation
- FCF track record
- Credit rating
- Management quality

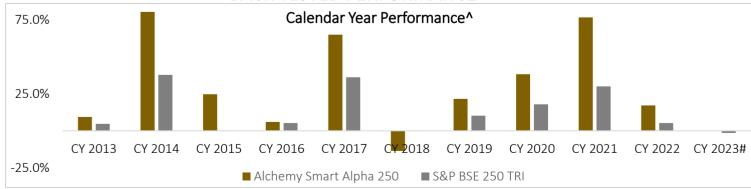


eQGP - Price Action

Returns come from price action and movement. Our price action rating band is based of multiple factors. Few of them are:

- Tailwinds in the price behaviour absolute and relative
- Ownership trends
- Consistency of outperformance
- Liquidity
- Risk reward potential

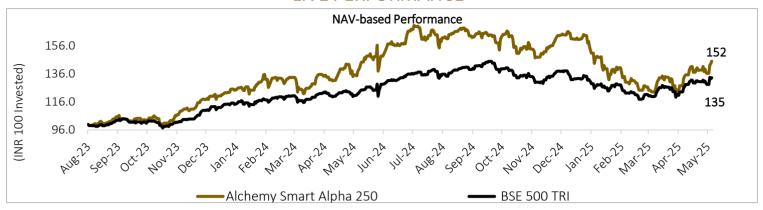
BACK TESTED PERFORMANCE*



- * The back tested past performance is for illustration purpose only and is not an indicator/assurance of future performance. Data as of April 30, 2023 | #2023 data till April 30, 2023.
- ^ Returns are shown as gross of expenses fees & taxes, if any. Performance related information provided herein is not verified by SEBI



LIVE PERFORMANCE

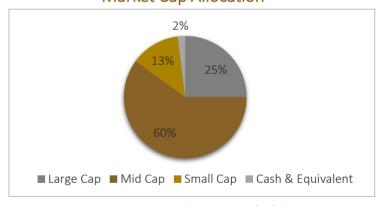


Period	Alchemy Smart Alpha 250^	BSE 500 TRI	Alpha
1 Month	9.3%	3.5%	5.8%
3 Months	21.8%	14.6%	7.1%
6 Months	-3.0%	0.6%	-3.6%
1 Year	2.1%	8.5%	-6.4%
Since Inception^^	25.8%	18.1%	7.7%

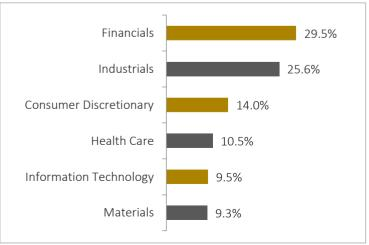
[^]Data as of May 31, 2025

PORTFOLIO COMPOSITION *

Market Cap Allocation^^



GICS Sector Allocation (%) †



Top Holdings++

Top 10 Stocks By Weight	% Weight
BSE Ltd	6.6%
Hitachi Energy India Ltd	6.4%
Trent Ltd	6.2%
Mazagon Dock Shipbuilders Ltd	5.7%
PB Fintech Ltd	4.9%
GE vernova T&D India Ltd	4.8%
Interglobe Aviation Ltd	4.8%
Divis Laboratories Ltd	4.4%
Bharat Dynamics Ltd	4.0%
Multi Commodity Exchange Of India Ltd	3.9%

Ratios

Ratio	Alchemy Smart Alpha 250**
Upside Capture Ratio##	138%
Downside Capture Ratio##	132%
Capture Ratio##	104%

^{*} All data as on May 31, 2025 | ^^ Source: AMFI | † Source: Bloomberg | ** Inception date: August 10,2023 | ##Calculated using Geometric Mean of monthly returns. | ##Calculated using Geometric Mean of monthly returns. | **The stocks mentioned here may or may not form part of Client's portfolio. 3

[^]Performance related information provided herein is not verified by SEBI. ^ Returns are net of fees, expenses & taxes (if applicable). ^ Returns less than 365 days: Absolute, greater than 365 days: CAGR (Computed using TWRR method). ^Past Performance is not indicative of future performance. ^The above performance figures are aggregate of all discretionary clients; the investor's actual portfolio may differ. ^Please follow the given link for viewing Performance relative to other portfolio managers: $\underline{https://www.apmiindia.org/apmi/welcomeiaperformance.htm?action=PMSmenu.}$

^{^^} Inception date: August 10,2023



KEY FUND TERMS*



Investment Objective**: To generate long term risk adjusted returns



Allocation of Portfolio across types of Securities: Upto 100% in equity (cash portion may be deployed in $\Diamond \Diamond \Diamond \Diamond$ liquid funds/ debt securities).



Philosophy & Strategy**: A High-Risk High Return oriented strategy which aims at generating long term consistent alpha by majority investing in large and mid cap companies using objective, back tested and data driven approach based on various parameters such as growth, valuation, quality earning and balance sheet health.



Benchmark: BSE 500 TRI



Basis for choice of benchmark: As per APMI Circular APMI/2022-23/02 dated March 23, 2023.



Indicative Tenure or Investment horizon: 3 to 5 Years



Risk associated with Product/Investment approach: High Risk



Description of types of securities: Equity

Fund Manager: Alok Agarwal



Basis of selection of types of Securities as part of the Product/ Investment Approach: Equity stocks are chosen for investment on the basis of following factors:

- 1 .The company fundamentals, as reflected in reported numbers.
- 2. Investment strategy research regarding various market cycles
- 3. Risk & Reward ratios
- 4. Predominantly large & mid cap focused.
- *These are not the complete terms. Please read the relevant Disclosure Document/ Client Agreement carefully before investing.
- ** The investment objectives, strategy and allocation are indicative and there is no assurance that it will be achieved. Investors are advised to take independent tax, legal, risk, financial and other professional advice.

Disclaimer: Investments in securities market are subject to market risks. Please read all offer documents carefully before investing. To read complete disclaimer please visit: https://www.alchemycapital.com/disclaimer-disclosure.aspx

Regulatory Disclosures: • All clients have an option to invest in the above products / investment approach directly, without intermediation of persons engaged in distribution services. • This document, its contents, especially the Performance related information, is not verified by SEBI or any regulator

Alchemy Capital Management Pvt. Ltd.

B-4, Amerchand Mansion, 16 Madame Cama Road, Mumbai 400 001 Phone: +91-22-66171700 | Email ID: contactus@alchemycapital.com CIN: U67120MH1999PTC119811 | SEBI Regn No.: INP000000365

