



Performance (%)

6M

3M

1Y

### **EQUITY OUTLOOK**

### Keep Calm and Stay Invested

The Nifty corrected 3.7% in September 2022 after a strong 19% rally between 19-Jun 2022 and 15-Sep 2022. The selloff was largely triggered by global factors like continuing tightening by the Fed and instability brought on by Britain's mini-budget. We believe this noise could continue for 1-2 quarters, but the Indian market should remain strong beyond that. The tailwinds from strong domestic macro, resilient earnings and continued financial stability underpins our optimism. In the short term, however, we see the markets responding to some key events and trends – we list some of these in our blog this month.

#### **Equity Markets in September 2022**

		Performance (%)			
	Sep-22	1M	3M	6M	1Y
Major Indian indices					
Sensex	57,427	-3.50%	8.30%	-1.90%	-2.90%
Nifty	17,094	-3.70%	8.30%	-2.10%	-3.00%
CNX-100	17,439	-3.70%	9.50%	-1.30%	-2.30%
CNX-500	14,829	-3.20%	10.80%	-0.40%	-1.50%
Mid-cap and Small-cap Indices					
BSE Midcap	24,854	-2.20%	14.50%	3.10%	-1.60%
BSE Smallcap	28,453	-0.70%	14.80%	0.80%	1.30%
CNX Midcap	30,668	-2.60%	15.90%	3.30%	0.90%
CNX Smallcap	9,442	-1.90%	11.80%	-9.50%	-13.30%

Source: NSE. BSE

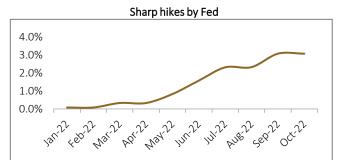
#### **NSE** sector indices CNX Bank 38.632 -2.30% 15 60% 6.20% 3.20% CNX Auto 12,699 -3.90% 8.50% 20.30% 19.80% CNX Realty 424 -8.50% 10.00% -8.50% -17.50% CNX Infrastructure 4.958 -3.30% 7.30% -1.20% -1.30% CNX Energy 25.581 -9.00% 1.90% -0.90% 11.90% CNX FMCG 44,406 1.30% 17.90% 22.40% 9.80% CNX Pharma 12.972 2.10% 6.70% -4.50% -10.30% CNX IT 26,981 -5.00% -3.10% -25.70% -23.00% Source: NSE, BSE

1M

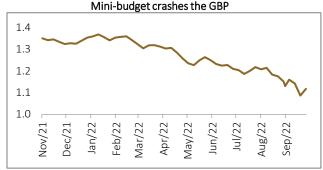
Sep-22

#### **Global Markets**

September 2022 month was dominated by global events. The US Fed announced a 75bps hike on 21-Sep 2022, with commentary that indicated continued tightening. This has raised the risk of a US recession and the markets turned understandably nervous. The mini-budget from the UK, effectively widening the fiscal deficit, sent stocks, bonds and currency into a tailspin - this was subsequently rolled back on 3-Oct 2022. The energy crisis in Europe shows no sign of resolution, forcing governments to provide fiscal support to beleaguered consumers as winter approaches. We believe that Indian equities have absorbed a large part of the global shock already - going forward, these may drive some short-term volatility but are unlikely to break the trajectory of the market.



Source: Bloomberg, Ambit Capital Research, Alchemy Capital



Source: Bloomberg, Ambit Capital Research, Alchemy Capital

We draw comfort from India's resilience to the headwinds so far, but an extreme event puts that at risk. The worries around the state of some European banks are one such example, but we note that these are unsubstantiated rumours up until now.

#### **Domestic Financial Markets**

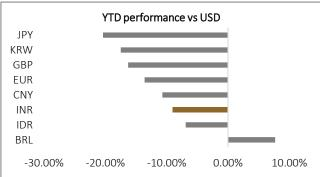
The Indian currency and money markets encountered their fair share of volatility too. The RBI raised rates by 50bps on 30-Sep 2022, though their tone seemed more benign for future hikes. The currency felt the impact of the global dollar rally and fell by 2.3% during the month. We do not see these impacting the medium-term outlook for equities.



# **EQUITY OUTLOOK**

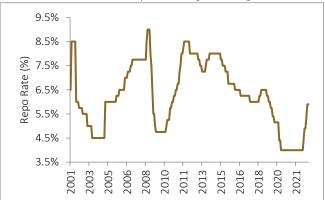
Despite the 190bps rise in the repo rate from the bottom, rates are still at the mid-point of the long-term range and unlikely to affect domestic demand or corporate balance sheets. The rupee weakness is also not alarming — it is outperforming other currencies, the current account deficit is lower than historic highs and the worst of the capital account pressure is probably done. Follow the links for more detailed discussions on the impact of <u>interest rates</u> and <u>the currency</u> on Indian equities in our previous blogs.

India rupee compared to other currencies YTD (Jan 2022 to Sep 2022)



Source: Bloomberg, Ambit Capital Research, Alchemy Capital

#### Indian rates at mid-point of long-term range



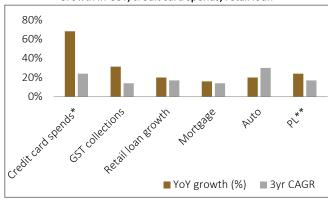
Source: Bloomberg, Ambit Capital Research, Alchemy Capital

### **Aggregate Demand Trends**

We see resilient demand as a key reason for being positive about the markets. The ongoing festival season should test that assumption, and we are closely watching the trends. The initial anecdotal feedback has been positive, with reports indicating a strong response to the initial sales by online shopping portals. Some hard data like credit card spend is supporting the thesis of strong demand.

The next few weeks will reveal more and set the tone for the demand scenario over 2HFY23. The only weak spot could be mass segment demand, where consumers seem to be still suffering from the effects of high inflation, despite the recovery in employment levels.

#### Growth in GST, credit card spends, retail loan



Source: GST Council, RBI, NPCI, Ambit Capital Research, Alchemy Capital

Note: 1) Retail loans/Mortgage/Auto/PL numbers are as of Aug'22. 2) GST data as on end of Sep'22 \*Credit spends/UPI merchant data till Apr'22-Sep'22. Sep'22 are Ambit estimates based on partial data given by the RBI | \*\* incl. other PL, loan against gold/jewellery, loan against securities, loan against FD and consumer durables etc.

#### 2Q Earnings Season

We enter the 2Q earnings season and we are following some key trends as an indicator of the earnings trajectory for FY23/FY24.

- Top-line growth, of course, will be the key factor. For consumer companies, we expect strong growth but we shall be following the numbers for industrials as well. Management commentary around the festival season demand and the outlook for 2HFY23 would be critical.
- The impact of the weakness in global commodities is important. The benefit may not be visible immediately in 2QFY23, as existing inventory could be written down. Management commentary would be crucial, on whether the companies enjoy the margin relief or choose to pass it back on to the consumers.

#### www.alchemycapital.com



# **EQUITY OUTLOOK**

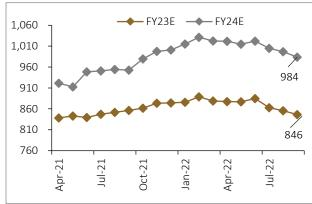
- Mainstream IT companies have underperformed calendar year 2022, due to high initial valuations and demand uncertainty as recession looms in the US. Commentary around their resilience would be keenly followed, and any positive surprises could see some relief for the sector. We aren't holding our breaths though we would rather wait for concrete evidence of the demand outlook than jump in too early.
- Asset quality trends from banks are critical to the broader markets, too. The risk-off strategies post-pandemic, combined with conservative provisioning, are leading to a very benign FY23. The sustainability of the trend is key to supporting this sector after the sharp rally in CY23. We are positive on medium-term NPL trends but remain watchful for any risks.

The earnings outlook for the market has stayed resilient and the Nifty EPS has held up well after some cuts in early 2QFY23. We see this continuing and, if demand holds up, the possibility of further upgrades to FY24 consensus.



Source: Bloomberg, Ambit Capital Research, Alchemy Capital

#### Small cuts in Nifty EPS



Source: Bloomberg, Ambit Capital Research, Alchemy Capital

#### Stay Invested

We would urge investors to avoid timing the market and stay invested to the extent of their strategic allocation to equities. Staggered inflows of lumpsum amounts do help de-risk, but should not be extended by more than 1-2 quarters, in our view. We continue to minimise cash and try to deploy fresh inflows generally within a month, to balance the needs for taking advantage of the volatility and not being exposed to cash drag.

Seshadri Sen Head of Research Alchemy Capital Management Pvt. Ltd. Source: Alchemy Capital



# MARKET INSIGHTS

Alchemy's view on Market trends, analysis, and way forward; with additional inputs from industry experts about the different aspects to superlative asset management.

1. Market Views: Market Views - Sep 2022 - YouTube

#### 2. Interviews:

- Mr. Hiren Ved in an interaction with Business Today: Watch the video
- Mr. Hiren Ved in an interaction with ET Now: Watch the video
- Mr. Hiren Ved in an interaction with CNBC Awaaz: Watch the video
- Mr. Hiren Ved in an interaction with CNBC-TV18: Watch the video
- Mr. Hiren Ved in an interaction with ET Now Swadesh: Watch the video
- Mr. Alok Agarwal in an interaction with Moneycontrol: Read the Article

Note: Hyperlinks to other websites made available here are to be accessed at the sole risk of the user; the content, accuracy, opinions expressed, and other links provided by these resources are not investigated, verified, monitored, or endorsed by Alchemy.



### DISCLAIMER

#### General Risk factors:

 All products / investment approach attract various kinds of risks. Please read the relevant Disclosure Document/ Client Agreement/ Offer Documents (includes Private Placement Memorandum and Contribution Agreement) carefully before investing.

#### General Disclaimers:

- The information and opinions contained in this report/ presentation have been obtained from sources believed to be reliable, but no representation or warranty, express or implied, is made that such information is accurate or complete.
- Information and opinions contained in the report/ presentation are disseminated for the information of authorized recipients only and are not to be relied upon as advisory or authoritative or taken in substitution for the exercise of due diligence and judgement by any recipient.
- The information and opinions are not, and should not be construed as, an offer or solicitation to buy or sell any securities or make any investments.
- Nothing contained herein, including past performance, shall constitute any representation or warranty as to future performance.
- The client is solely responsible for consulting his/her/its own independent advisors as to the legal, tax, accounting and related matters concerning investments and nothing in this document or in any communication shall constitutes such advice.
- The client is expected to understand the risk factors associated with investment & act on the information solely on his/her/its own risk. As a condition for providing this information, the client agrees that Alchemy Capital Management Pvt. Ltd., its Group or affiliates makes no representation and shall have no liability in any way arising to them or any other entity for any loss or damage, direct or indirect, arising from the use of this information.
- This document and its contents are proprietary information of Alchemy Capital Management Pvt. Ltd and may not be reproduced or otherwise disseminated in whole or in part without the written consent.
- The information and opinions contained in this document may contain "forward-looking statements", which can be identified by the use of forward-looking terminology such as "may", "will", "seek", "should", "expect", "anticipate", "project", "estimate", "intend", "continue" or "believe" or the negatives thereof or other variations thereon or comparable terminology. Due to various risks and uncertainties, including those set forth under the Disclosure Document/Offer Documents, actual events or results or the actual performance may differ materially from those reflected or contemplated in such forward-looking statements.

#### Regulatory Disclosures:

- All clients have an option to invest in the above products / investment approach directly, without intermediation of persons engaged in distribution services.
- This document, its contents, especially the Performance related information, is not verified by SEBI or any regulator.